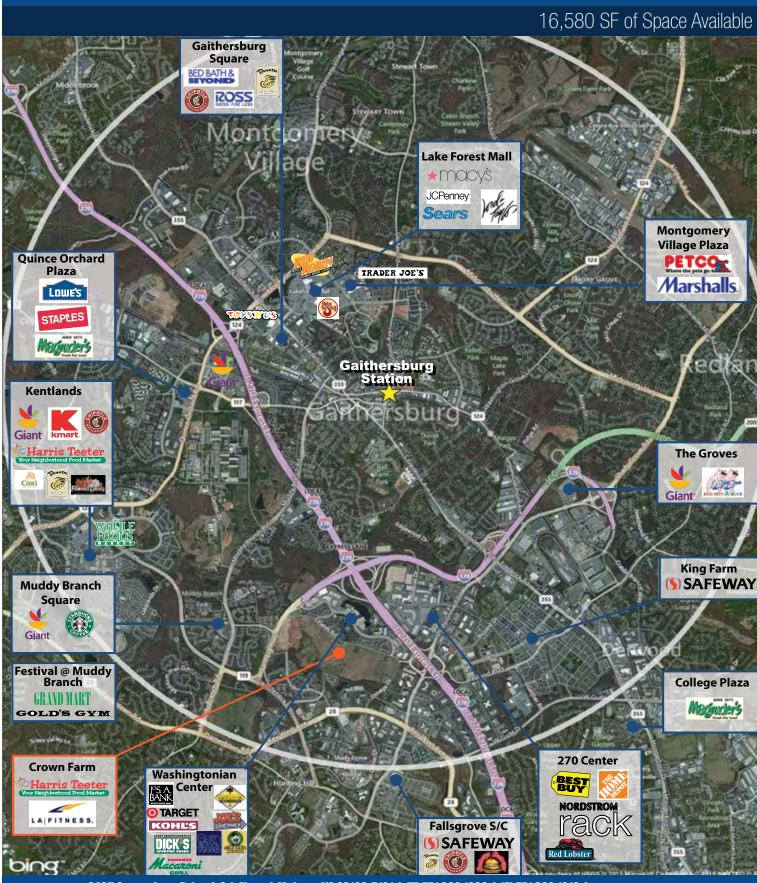
## **RAPPAPORT**

### **GAITHERSBURG STATION Gaithersburg, Maryland**



# RAPPAPORT

## **GAITHERSBURG STATION Gaithersburg, Maryland**

16,580 SF of Space Available



#### STATISTICAL SNAPSHOT 5-MILE RADIUS, 2013 DEMOS

DAYTIME POPULATION

156.541

12.259 VPD

(NORTH SUMMIT)



POPULATION 267.685

AVG HH INCOME \$115.367

TRAFFIC COUNTS



25.411 VPD (EAST DIAMOND AVE)



AREA RETAILERS

**BEST BUY, THE HOME DEPOT,** MACY'S, PETCO, STAPLES, LOWE'S, STARBUCKS COFFEE, HARRIS **TEETER, SAFEWAY, NORDSTROM** 



bdickinson@rappaportco.com (T) 703.310.6983

**Kristin Perry** (T) 571.382.1228

#### **GAITHERSBURG STATION FACTS AT-A-GLANCE**

- 16,580 SF of space
- Directly across Diamond Ave. from the MARC station
- Highly visible streetfront retail space on East Diamond Avenue in downtown Gaithersburg
- Property includes 389 luxury residential units
- 77 dedicated retail parking spaces within the mix use complex

DEMOGRAPHICS (2013)	1 MILE	3 MILES	5 MILES
POPULATION	22,962	133,377	267,685
AVG HH INCOME	\$79,763	\$98,609	\$115,367
EMPLOYEES	9,683	90,718	156,541
SITE FACTS			

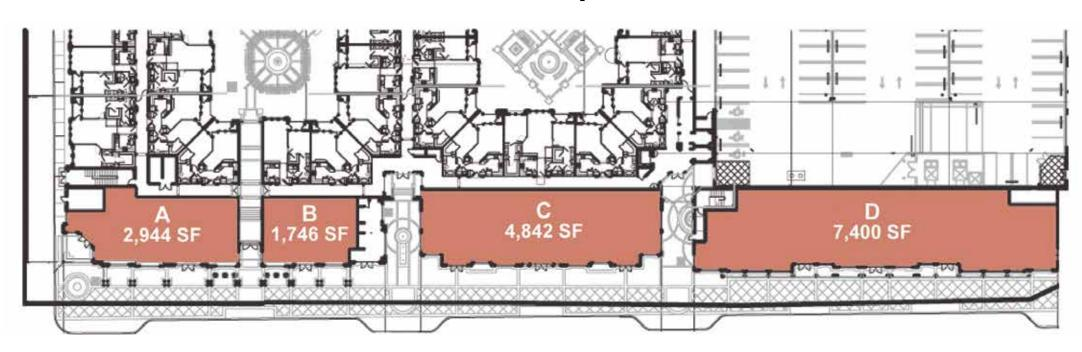
**SPACE:** 16.580 SF Available

**TRAFFIC COUNTS:** E. Diamond Ave - 25,411 VPD

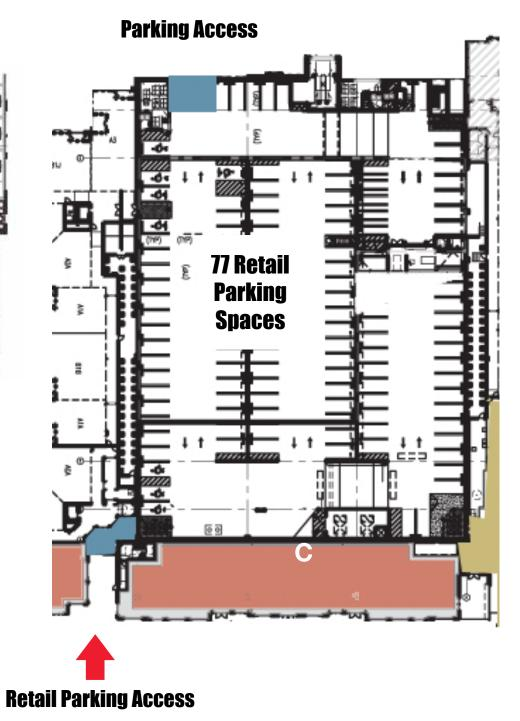
N. Summit - 12,259 VPD

16,580 SF of Space Available

#### **Retail Spaces**







**DIAMOND AVENUE**